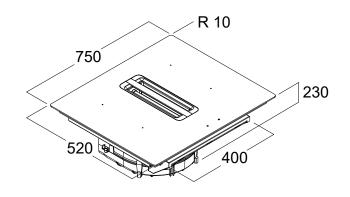
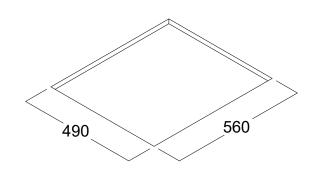
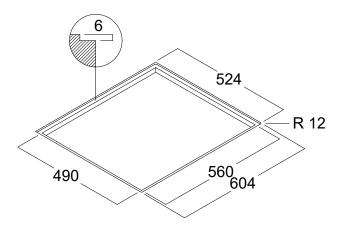


LA-75-ARCUS

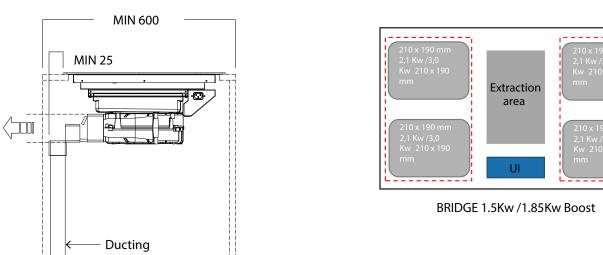




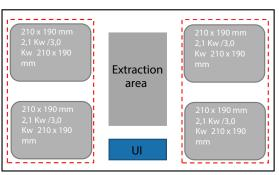


Standard Mounting

Flush Mounting



MIN 60



Extraction Rate

Noise Levels DB/A

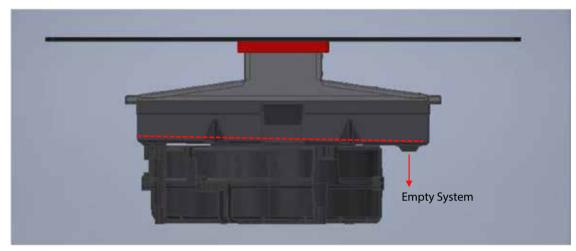
	520	
178		230
80 - 160	256	133

800m³/hr Brushless Motor

Speed 1	Speed 9	Boost
220m³/hr	450m³/hr	620m³/hr
44 DB	63DB	69DB

Extraction Area






The new shape ensures that the dropped water will always be directed to the emptying system.



INTERNAL PART OF THE PLASTIC CASE – EASY TO CLEAN

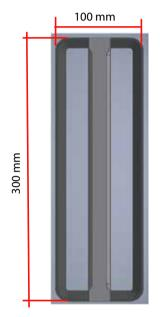


Bottom part

Grease Filters

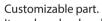


EXTRACTOR - GRID






Using the same grid for both dimensions (80 and 60 cm)




It can be glued and screwed to the grid.

It's possible to have in:

- Aluminium,
- Painted aluminium,
- Glass
- Wooden
- Stainlees steel or painted.










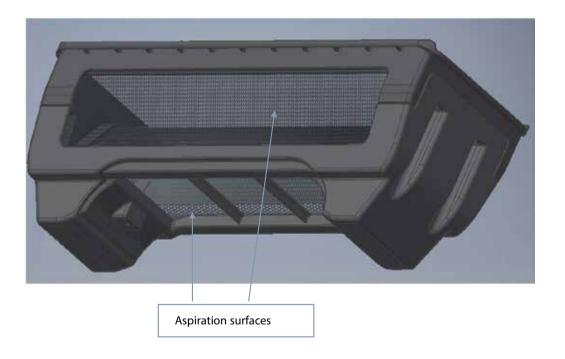
For easy mantenaince, it's possible to remove grid and filter togheter

Grease Filters



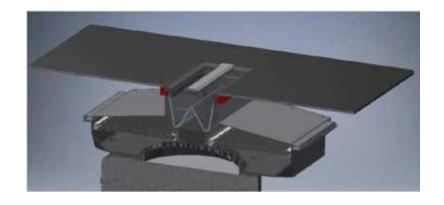
HOB EXTRACTOR - GREASE FILTER






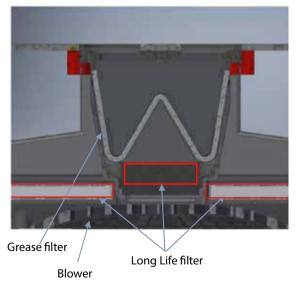
Charcoal Filters


HOB EXTRACTOR - RECIRCULATION VERSION OPTION 1



NEW OPTION : a regenerable filter – LONG LIFE - can be installed from the suction area. Remove the grid and grease filter and you can install it. All maintenance operations are much simpler.







Plastic + long life to add and cover the bottom part of the filter

Only 2 steps to access the filters

Instruction:

- Remove the grid and the filter together,
- Remove the long life filter,
- Follow the procedure to regenerate the filter (dishwasher and oven).

Installation

HOB EXTRACTOR - INSTALLATION

